

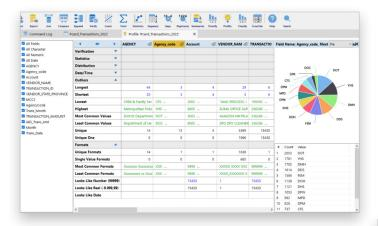
Drive Your Analytics

ARBUTUS ANALYTICS



Arbutus 8

Ensure Data Quality. Build Complex Analytics – Easily. Visualize Results & Engage Your Team.



Extended Profile

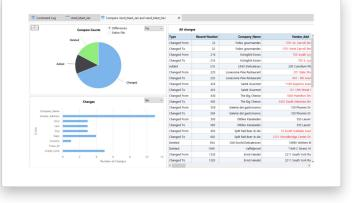
Explore and Assess Your Data with One Click

» Access up to 60 attributes for each field across 6 categories - Verification, Statistics, Distribution, Date/Time, Outliers and Format

Enhanced Results

Visualize your results quickly and easily

» Access visual and tabular results automatically when running Compare, Classify, Stratify, and Aging commands

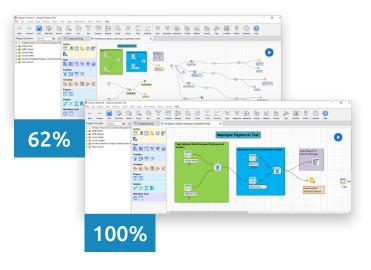


Improved Analytic Workflows

Containers

Group your commands into containers to help manage space and performance or to isolate a process

» Expand or collapse, move within your canvas, or disable to help debug or drive more performance



Non Image: Im

Zoom

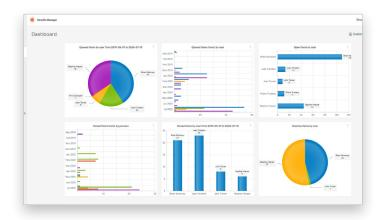
» Navigate complex workflows easily by zooming in or out

Copy/Paste

» Speed up your work. Copy or paste one or more commands within your workflow or into a different workflow.

Results Manager

- » Collect more detailed information for Results Manager activities by assigning customized Surveys
- » Analyze your survey data repository to zero in on Root Cause
- » Automate Email Notifications by user profile or activity. Let users know when an activity has been assigned to them - or when tasks are overdue.



Create More Visualizations




New & Improved Pivot Table Design

» Drill down on Pivot Table Results

Rows and Colur Available	Selected Rows	AGENCY	TRANSACTI Trans_Date 1-Sun	TRANSACTI Trans_Date 2-Mon	TRANSACTI Trans_Date 3-Tue	TRANSACTI Trans_Date 4-Wed	TRANSACTI Trans_Date 5-Thu	TRANSACTI Trans_Date 6-Fri	TRANSACTI Trans_Date 7-Sat	TRANSACTI Total
Account ^	AGENCY	Child & Family Services Administration	2,044.10	62,499.24	102,713.33	99,010.15	116,402.17	105,220.45	12,019.34	499,908.78
Agency_code AgencyCode		Department of Youth Rehabilitation Services	11,030.51	141,931.28	176,516.65	157,255.90	163,991.77	144,297.55	55,691.28	850,714.94
MCC2		Department of Corrections	262.67	51,199.84	38,589.10	53,043.02	69,968.62	36,529.06	3,327.17	252,919.48
Trans_Month TRANSACTI	Selected Column	Department of Health	3,912.90	71,643.94	101,415.45	105,541.32	126,692.75	131,975.50	14,318.94	555,500.80
VENDOR_N	Irans_Date (DO)	Department of Health Care Finance	1,625.00	14,079.69	17,188.31	33,039.09	18,663.06	15,896.36	1,534.04	102,025.55
VENDOR ST Y DOW Yearly Quarterly Monthly Daily QOY MOY		Department of Human Services	987.66	157,505.48	162,196.26	164,604.74	157,646.04	176,915.23	44,041.10	863,896.51
		Department of Mental Health	15,488.51	85,218.29	164,086.45	189,751.98	149,511.41	149,610.02	28,886.11	782,552.77
		Department of Parks & Recreation	1,145.82	70,653.87	59,981.13	93,753.81	64,592.80	73,074.70	15,781.09	378,983.22
		Department of Property Management	6,611.89	76,821.41	147,182.32	118,599.48	106,481.09	116,077.09	10,319.01	582,092.29
		Department of Public Works	2,538.06	126,650.77	156,659.19	150,655.20	115,041.82	159,819.08	17,341.83	728,705.95
DOY		Department on Disability Services	4,379.06	53,530.31	103,832.72	101,314.48	64,270.55	77,197.31	6,440.24	410,964.67
DOM DOW		District Department of Transportation	4,510.15	123,972.29	187,120.73	164,495.72	174,444.34	212,432.77	37,293.42	904,269.42
		Fire & Emergency Medical Services	9,017.68	244,980.43	290,377.96	336,712.69	209,239.02	216,024.40	29,972.11	1,336,324.29
		Metropolitan Police Department	33,086.21	170,493.48	178,535.10	160,629.94	176,837.82	126,646.53	49,730.33	895,959.41
		Total	96,640.22	1,451,180.32	1,886,394.70	1,928,407.52	1,713,783.26	1,741,716.05	326,696.01	9,144,818.08

Even More Data Connectors



More Features

Set Timestamp Command

Log execution time of every command within your procedures

Optimize procedure performance during development

Improved Table Selection for Append

Select multiple tables in fewer clicks

Import Table Lists

Save time and simplify your future imports of complex data sources

Date Field Slicing

Analyze dates without computed fields

Auto Removal of Duplicate Fields

Avoid field duplication when running Fuzzy Duplicates

ConnectPlus API ASCII and Unicode data

32 and 64 bit

Improved Trigger Access

Enhanced XLSX Import

Choose your columns/ fields to import

Improved HUB Schedule Control Panel

Local Compression

Speed up performance and save space

New Functions:

- DATESLICE () Returns specified date slice in a datetime field.
- **TEXT ()** Displays text value of field when you are unsure about the exact contents

Arbutus 8 New Release

Download and install Arbutus 8

Download Now



Arbutus Analytics

Arbutus delivers the very best in purpose-built audit analytics technology to meet the exacting demands of today's business environment. Auditors, business analysts, and fraud investigators rely on Arbutus to enhance their testing, analysis and compliance capabilities.

Toll free: 877.333.6336 Phone: 604.437.7873

Sales Inquiries info@ArbutusSoftware.com

Technical Support support@ArbutusSoftware.com

